

Welcome & Opening Prayer

Adoption of Minutes & Financial Report

The Role of Member Churches

Ministry Report: Crisis Ministry

Summary of 2023 & the Impact of Code Purple

Ministry Report: Medical Ministry

Closing & Closing Prayer

ABCCM Prayer

Take our hands, work through them.

Take our lips, speak through them.

Take our minds, think through them.

Take our hearts, set them on fire.

Upcoming General Assemblies

Tuesday, May 21st @ Covenant Community Church
Tuesday, September 24th @ Arden Presbyterian
Tuesday, November 26th @ ABCCM's Transformation Village

ABCCM General Assembly November 28, 2023 Minutes

Elder Alfred Blount called the meeting to order and opened with prayer. Minutes of the September 26, 2023, meeting was reviewed. A motion was made to accept the minutes and a second followed. All approved. Motion carried.

First-time attendees were welcomed, recognized, and introduced.

Financial Report: The financial report for October was presented by Bob Rogers. He spoke of the amount of growth ABCCM has incurred over the past 10 years. Growth means helping more people. He also spoke of the financial challenges we are facing. Total income for the month of October is \$1,434,693. Total income YTD is \$13,295,235 which is \$400,000 below budget. There are three big budget holes to fill – Medical Ministry, Transformation Village and Costello House. The Costello family has been extremely supportive. The Medical Ministry is pursuing new partnerships. Transformation Village is looking to increase both public and private grants, along with private donations. Bob reassured everyone that steps to improve funding and cutting excess spending are being taken. We are still in strong shape financially and actively looking for ways to improve our financial standing for 2024.

Scott Rogers spoke about the importance of the support from the churches. There are almost 300 churches who support ABCCM. If every church gave \$1000, and every volunteer gave \$100, we would surpass our shortfall. Every penny counts. He then spoke about Code Purple and the impact it has on our community.

Reverend Chandler Carriker, Church Development Officer, and Lex Green, Development Officer were introduced. They are new employees and will contact the churches.

Nominating Committee: The General Assembly members vote to elect the Executive Board of ABCCM. The following names are a recommendation from the Nominating Committee. Elder Aldred Blount, President; Reverend Shekinah Schwartz, Vice President; Mitzi Reed, Treasurer; Julie Singleton, Secretary. A list of other board members was given. Reverend Doctor Louis Grant second the motion. Angel Moreno second the motion. All are in favor. Motion carried.

Ministry Reports: Tim McElyea talked about the importance of programs at ABCCM. He compared the response of churches, volunteers, and community partners to a life preserver for individuals coming into our programs. He spoke about Code Purple and how ABCCM staff goes out of their way to make sure no one is left out in the cold. If they won't come in for shelter, they are given blankets, coats, gloves, and a bag lunch.

Veterans Restoration Quarters – Jordan Drum shared the purpose and vision of the VRQ is to first stabilize the resident, then engage them into classes and support groups, and help them with income sources and housing. 8 out of 10 discharged from this program have permanent housing. The goal is to build an intentional community. Russell Jones, a current resident of VRQ gave his testimony of how his life has changed since entering our program.

Veterans Services of the Carolinas – Jessica Rice talked about how VSC has expanded and grown over the last year. It now covers all 100 counties in North Carolina. NC Serves has also expanded and is extending care coordination statewide. Outreach programs, such as Code Purple, have also expanded, also giving out backpacks, sleeping bags and toiletries. The Suicide Prevention Program is reaching out to people with suicide ideation with wrap around services. Several Stand Down events have been held where veterans meet service providers in person and receive a backpack with essential information for services along with snacks and supplies.

Strategic Directions: Scott Rogers reviewed the role of General Assembly members, which is to elect board members and to vote on the strategic direction for the upcoming year. Strategic highlights from each ministry are listed below.

Crisis Ministry: Crisis ministry is expanding in several areas. Most significant is the Healthy Opportunities Program (HOP). It is funded by North Carolina General Assembly for the next 5 years. This is for families on Medicaid to provide assistance with food, stable housing, and transportation.

Jail Ministry: The jail ministry will increase volunteers and expand re-entry sources.

Medical Ministry: The medical ministry will increase access, be open additional days and times, re-open dental clinic, and expand pharmacy services to all 7 ministries of ABCCM. They are also looking for partners to replace Mission Hospital.

Transformation Village: In spring of next year, Transformation Village will launch a capital campaign to add a new transitional housing wing and an emergency shelter space. They also want to build 38-unit supportive housing apartments.

Veterans Restoration Quarters: Their plan includes building Veterans Village which will add 84 beds.

Veterans Services of the Carolinas: They are continuing to expand their services throughout North Carolina. The focus will be on job training and homeless prevention. Their plan is to move the call and resource center to the top floor of Veteran's Village.

2024 Budget: Bob Rogers reviewed the budget for 2024. He explained the operating budget (cash portion) is \$22M and the In-kind Budget (donated goods and services) is \$41M. Donations and the volunteers make a huge impact. He spoke about this being a conservative budget and although the budget has increased, the funding is already committed. A motion was made to approve the 2024 budget and a proper second followed. All are in favor. Motion carried.

Lex Green reminded everyone of the upcoming events. Reverend Chandler Carriker spoke about Return to Bethlehem and Christmas Angel. Scott Rogers recognized outgoing board members for their years of services. Elder Alfred Blount adjourned the meeting with prayer.

Respectfully submitted, Julie Singleton Board Secretary

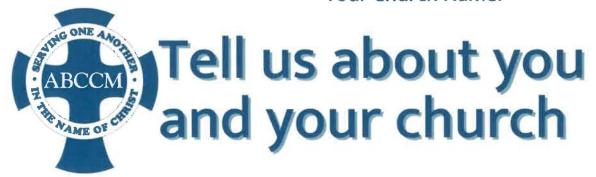
Asheville Buncombe Community Christian Ministry Treasurer's Summarized Financial Report February 29, 2024

Income: General Contributions 72,292 Designated Contributions 141,632 Private Grant Income -	February Budget 2 77,536 7 88,751 22,916 8 363,190 8 836,500 4 282,290 7 29,857 9 2,500 5 1,167 0 1,704,707 3 42,126 2 14,087 4 12,252 8 16,079 0 132,125 5 412,746	YTD Actual 128,935 276,473	YTD Budget 165,318 195,851 45,832 726,042 1,673,000 584,039 59,714 - 5,000 2,334 3,457,130 86,636 29,307	Annual Budget 1,463,000 1,370,000 355,000 5,037,800 10,065,000 3,562,600 358,600 509,000 94,000 22,845,000 561,537 186,676
Income: General Contributions 72,292 Designated Contributions 141,633 Private Grant Income 385,003 Public Grant Income 385,003 Public Grant Income 693,163 VA Per Diem Income 240,422 Revenues, Fees, and Reimbursements 25,183 Special Events 1,000 Donation Center Income 159 Other Income 4,822 Total Income 1,563,700 Expenses: Crisis Ministry Crisis Ministry 15,692 North Crisis Ministry 13,322 Hominy Valley Crisis Ministry 164,100 Supportive Services for Veteran Families 355,542 Veterans Employment and Training 76,322 Veterans Outreach of HOPE 98,467 Veterans Restoration Quarters 321,684 Transformation Village 186,419 Costello House 86,733 Donation Center 41,649	2 77,536 7 88,751 22,916 8 363,190 8 836,500 4 282,290 7 29,857 9 2,500 5 1,167 0 1,704,707 3 42,126 14,087 4 12,252 8 16,079 0 132,125 412,746	128,935 276,473 - 791,835 1,565,080 510,830 53,096 21,078 270 9,162 3,356,759 88,880 29,827 23,666 34,466	165,318 195,851 45,832 726,042 1,673,000 584,039 59,714 - 5,000 2,334 3,457,130	1,463,000 1,370,000 355,000 5,037,800 10,065,000 3,562,600 358,600 509,000 94,000 22,845,000
General Contributions 72,292 Designated Contributions 141,633 Private Grant Income - Public Grant Income 385,008 Public Grant Income 693,168 VA Per Diem Income 240,424 Revenues, Fees, and Reimbursements 25,183 Special Events 1,000 Donation Center Income 155 Other Income 4,823 Total Income 45,493 Expenses: 2 Crisis Ministry 15,692 North Crisis Ministry 13,324 Healthy Opportunities Ministry 18,433 Healthy Opportunities Ministry 164,100 Supportive Services for Veteran Families 355,543 Veterans Employment and Training 76,323 Veterans Suicide Prevention 124,493 Veterans Restoration Quarters 321,684 Transformation Village 186,419 Costello House 86,733 Donation Center 41,649	7 88,751 22,916 8 363,190 8 836,500 4 282,290 7 29,857 0 - 9 2,500 5 1,167 0 1,704,707 3 42,126 2 14,087 4 12,252 8 16,079 0 132,125 5 412,746	276,473 - 791,835 1,565,080 510,830 53,096 21,078 270 9,162 3,356,759 88,880 29,827 23,666 34,466	195,851 45,832 726,042 1,673,000 584,039 59,714 - 5,000 2,334 3,457,130 86,636 29,307	1,370,000 355,000 5,037,800 10,065,000 3,562,600 358,600 509,000 94,000 22,845,000
Designated Contributions 141,63 Private Grant Income - Public Grant Income 385,008 Public Grant Income 693,168 VA Per Diem Income 240,424 Revenues, Fees, and Reimbursements 25,187 Special Events 1,000 Donation Center Income 159 Other Income 4,822 Total Income 45,493 Expenses: 2 Crisis Ministry 15,692 North Crisis Ministry 13,324 Healthy Opportunities Ministry 164,100 Supportive Services for Veteran Families 355,543 Veterans Employment and Training 76,323 Veterans Outreach of HOPE 98,467 Veterans Suicide Prevention 50,684 Jail Ministry 6,593 Veterans Restoration Quarters 321,684 Transformation Village 186,419 Costello House 86,738 Donation Center 41,649	7 88,751 22,916 8 363,190 8 836,500 4 282,290 7 29,857 0 - 9 2,500 5 1,167 0 1,704,707 3 42,126 2 14,087 4 12,252 8 16,079 0 132,125 5 412,746	276,473 - 791,835 1,565,080 510,830 53,096 21,078 270 9,162 3,356,759 88,880 29,827 23,666 34,466	195,851 45,832 726,042 1,673,000 584,039 59,714 - 5,000 2,334 3,457,130 86,636 29,307	1,370,000 355,000 5,037,800 10,065,000 3,562,600 358,600 509,000 94,000 22,845,000
Private Grant Income Public Grant Income Public Grant Income, Veterans Services VA Per Diem Income Revenues, Fees, and Reimbursements Special Events Donation Center Income Other Income Total Income Total Income Total South Crisis Ministry South Crisis Ministry Hominy Valley Crisis Ministry Healthy Opportunities Ministry Supportive Services for Veteran Families Veterans Employment and Training Veterans Service Coordination Veterans Service Coordination Veterans Restoration Quarters Transformation Village Costello House Donation Center 1885,008 240,422 240,422 2518 2518 2518 2518 2518 2518 2518 25	22,916 8 363,190 8 836,500 4 282,290 7 29,857 9 2,500 5 1,167 0 1,704,707 3 42,126 2 14,087 4 12,252 8 16,079 0 132,125 5 412,746	791,835 1,565,080 510,830 53,096 21,078 270 9,162 3,356,759 88,880 29,827 23,666 34,466	45,832 726,042 1,673,000 584,039 59,714 - 5,000 2,334 3,457,130 86,636 29,307	355,000 5,037,800 10,065,000 3,562,600 358,600 509,000 94,000 22,845,000
Public Grant Income 385,000 Public Grant Income, Veterans Services 693,163 VA Per Diem Income 240,424 Revenues, Fees, and Reimbursements 25,187 Special Events 1,000 Donation Center Income 159 Other Income 4,822 Total Income 1,563,700 Expenses: 2 Crisis Ministry 45,493 South Crisis Ministry 15,692 North Crisis Ministry 18,433 Healthy Opportunities Ministry 164,100 Supportive Services for Veteran Families 355,543 Veterans Employment and Training 76,322 Veterans Service Coordination 124,497 Veterans Suicide Prevention 50,684 Jail Ministry 6,591 Veterans Restoration Quarters 321,684 Transformation Village 186,419 Costello House 86,738 Donation Center 41,649	8 363,190 8 836,500 4 282,290 7 29,857 0 - 9 2,500 5 1,167 0 1,704,707 3 42,126 2 14,087 4 12,252 8 16,079 0 132,125 5 412,746	1,565,080 510,830 53,096 21,078 270 9,162 3,356,759 88,880 29,827 23,666 34,466	726,042 1,673,000 584,039 59,714 - 5,000 2,334 3,457,130 86,636 29,307	5,037,800 10,065,000 3,562,600 358,600 509,000 30,000 94,000 22,845,000
Public Grant Income, Veterans Services VA Per Diem Income Revenues, Fees, and Reimbursements Special Events Donation Center Income Other Income Total Income Total Income Total South Crisis Ministry South Crisis Ministry Hominy Valley Crisis Ministry Healthy Opportunities Ministry Supportive Services for Veteran Families Veterans Employment and Training Veterans Service Coordination Veterans Suicide Prevention Jail Ministry Veterans Restoration Quarters Transformation Village Costello House Donation Center 240,422 240,422 240,422 240,422 251,83 251,83 251,83 251,83 251,83 251,83 251,83 251,83 251,83 251,83 251,83 251,83 251,83 251,83 261,	8 836,500 4 282,290 7 29,857 9 2,500 5 1,167 0 1,704,707 3 42,126 14,087 4 12,252 8 16,079 0 132,125 5 412,746	1,565,080 510,830 53,096 21,078 270 9,162 3,356,759 88,880 29,827 23,666 34,466	1,673,000 584,039 59,714 - 5,000 2,334 3,457,130 86,636 29,307	10,065,000 3,562,600 358,600 509,000 30,000 94,000 22,845,000
VA Per Diem Income 240,424 Revenues, Fees, and Reimbursements 25,187 Special Events 1,000 Donation Center Income 159 Other Income 4,822 Total Income 1,563,700 Expenses: 2 Crisis Ministry 45,493 South Crisis Ministry 15,692 North Crisis Ministry 18,438 Healthy Opportunities Ministry 164,100 Supportive Services for Veteran Families 355,542 Veterans Employment and Training 76,323 Veterans Outreach of HOPE 98,467 Veterans Service Coordination 124,497 Veterans Restoration Quarters 321,684 Transformation Village 186,419 Costello House 86,738 Donation Center 41,649	4 282,290 7 29,857 9 2,500 5 1,167 0 1,704,707 3 42,126 2 14,087 4 12,252 8 16,079 0 132,125 5 412,746	510,830 53,096 21,078 270 9,162 3,356,759 88,880 29,827 23,666 34,466	584,039 59,714 5,000 2,334 3,457,130 86,636 29,307	3,562,600 358,600 509,000 30,000 94,000 22,845,000
Revenues, Fees, and Reimbursements 25,18° Special Events 1,000 Donation Center Income 15° Other Income 4,82° Total Income 1,563,700 Expenses: 25,49° Crisis Ministry 45,49° South Crisis Ministry 15,69° North Crisis Ministry 18,43° Healthy Opportunities Ministry 164,10° Supportive Services for Veteran Families 355,54° Veterans Employment and Training 76,32° Veterans Outreach of HOPE 98,46° Veterans Service Coordination 124,49° Veterans Restoration Quarters 321,68° Transformation Village 186,41° Costello House 86,73° Donation Center 41,64°	7 29,857 9 2,500 5 1,167 0 1,704,707 3 42,126 2 14,087 4 12,252 8 16,079 0 132,125 5 412,746	53,096 21,078 270 9,162 3,356,759 88,880 29,827 23,666 34,466	59,714 5,000 2,334 3,457,130 86,636 29,307	358,600 509,000 30,000 94,000 22,845,000 561,537
Special Events 1,000 Donation Center Income 159 Other Income 4,822 Total Income 1,563,700 Expenses: Crisis Ministry Crisis Ministry 15,692 North Crisis Ministry 13,324 Hominy Valley Crisis Ministry 18,438 Healthy Opportunities Ministry 164,100 Supportive Services for Veteran Families 355,543 Veterans Employment and Training 76,322 Veterans Outreach of HOPE 98,467 Veterans Service Coordination 124,497 Veterans Restoration Quarters 50,684 Jail Ministry 6,591 Veterans Restoration Quarters 321,684 Transformation Village 186,419 Costello House 86,738 Donation Center 41,649	2,500 5 1,167 0 1,704,707 3 42,126 2 14,087 4 12,252 8 16,079 0 132,125 5 412,746	21,078 270 9,162 3,356,759 88,880 29,827 23,666 34,466	5,000 2,334 3,457,130 86,636 29,307	509,000 30,000 94,000 22,845,000 561,537
Donation Center Income 159 Other Income 4,825 Total Income 1,563,700 Expenses: 2 Crisis Ministry 15,692 North Crisis Ministry 13,324 Hominy Valley Crisis Ministry 18,433 Healthy Opportunities Ministry 164,100 Supportive Services for Veteran Families 355,543 Veterans Employment and Training 76,322 Veterans Outreach of HOPE 98,467 Veterans Service Coordination 124,497 Veterans Restoration Quarters 321,684 Transformation Village 186,419 Costello House 86,738 Donation Center 41,649	9 2,500 5 1,167 0 1,704,707 3 42,126 2 14,087 4 12,252 8 16,079 0 132,125 5 412,746	270 9,162 3,356,759 88,880 29,827 23,666 34,466	5,000 2,334 3,457,130 86,636 29,307	30,000 94,000 22,845,000 561,537
Other Income 4,825 Total Income 1,563,700 Expenses: Crisis Ministry 45,493 South Crisis Ministry 15,692 North Crisis Ministry 18,433 Hominy Valley Crisis Ministry 164,100 Supportive Services for Veteran Families 355,543 Veterans Employment and Training 76,323 Veterans Outreach of HOPE 98,467 Veterans Service Coordination 124,497 Veterans Restoration Quarters 321,684 Transformation Village 186,419 Costello House 86,738 Donation Center 41,649	5 1,167 0 1,704,707 3 42,126 2 14,087 4 12,252 8 16,079 0 132,125 5 412,746	9,162 3,356,759 88,880 29,827 23,666 34,466	2,334 3,457,130 86,636 29,307	94,000 22,845,000 561,537
Expenses: 45,493 Crisis Ministry 15,692 North Crisis Ministry 13,324 Hominy Valley Crisis Ministry 18,438 Healthy Opportunities Ministry 164,100 Supportive Services for Veteran Families 355,543 Veterans Employment and Training 76,323 Veterans Service Coordination 124,497 Veterans Suicide Prevention 50,684 Jail Ministry 6,591 Veterans Restoration Quarters 321,684 Transformation Village 186,419 Costello House 86,738 Donation Center 41,649	3 42,126 2 14,087 4 12,252 8 16,079 0 132,125 5 412,746	3,356,759 88,880 29,827 23,666 34,466	3,457,130 86,636 29,307	22,845,000 561,537
Expenses: 45,493 Crisis Ministry 15,692 North Crisis Ministry 13,324 Hominy Valley Crisis Ministry 18,433 Healthy Opportunities Ministry 164,100 Supportive Services for Veteran Families 355,543 Veterans Employment and Training 76,323 Veterans Outreach of HOPE 98,467 Veterans Service Coordination 124,497 Veterans Restoration Quarters 321,684 Transformation Village 186,419 Costello House 86,738 Donation Center 41,649	3 42,126 2 14,087 4 12,252 8 16,079 0 132,125 5 412,746	88,880 29,827 23,666 34,466	86,636 29,307	561,537
Crisis Ministry 45,493 South Crisis Ministry 15,692 North Crisis Ministry 13,324 Hominy Valley Crisis Ministry 18,438 Healthy Opportunities Ministry 164,100 Supportive Services for Veteran Families 355,543 Veterans Employment and Training 76,323 Veterans Outreach of HOPE 98,467 Veterans Service Coordination 124,497 Veterans Suicide Prevention 50,684 Jail Ministry 6,591 Veterans Restoration Quarters 321,684 Transformation Village 186,419 Costello House 86,738 Donation Center 41,649	2 14,087 4 12,252 8 16,079 0 132,125 5 412,746	29,827 23,666 34,466	29,307	
South Crisis Ministry North Crisis Ministry 13,324 Hominy Valley Crisis Ministry 18,438 Healthy Opportunities Ministry Supportive Services for Veteran Families Veterans Employment and Training Veterans Outreach of HOPE Veterans Service Coordination 124,497 Veterans Suicide Prevention Jail Ministry Veterans Restoration Quarters Transformation Village Costello House Donation Center 13,324 164,497 165,918 176,5918 186,419	2 14,087 4 12,252 8 16,079 0 132,125 5 412,746	29,827 23,666 34,466	29,307	
North Crisis Ministry Hominy Valley Crisis Ministry Healthy Opportunities Ministry Supportive Services for Veteran Families Veterans Employment and Training Veterans Outreach of HOPE Veterans Service Coordination Veterans Suicide Prevention Jail Ministry Veterans Restoration Quarters Transformation Village Costello House Donation Center 18,438 164,100 164,100 164,100 164,100 165,542 176,563 176	12,252 8 16,079 0 132,125 5 412,746	23,666 34,466		186.676
Hominy Valley Crisis Ministry Healthy Opportunities Ministry Supportive Services for Veteran Families Veterans Employment and Training Veterans Outreach of HOPE Veterans Service Coordination Veterans Suicide Prevention Jail Ministry Veterans Restoration Quarters Transformation Village Costello House Donation Center 18,433 164,100 184,100 185,545 186,415 1	16,079 132,125 412,746	34,466	25 200	,
Healthy Opportunities Ministry Supportive Services for Veteran Families Veterans Employment and Training Veterans Outreach of HOPE Veterans Service Coordination Veterans Suicide Prevention Jail Ministry Veterans Restoration Quarters Transformation Village Costello House Donation Center 164,100 355,545 98,467	132,125 5 412,746		25,309	165,207
Supportive Services for Veteran Families Veterans Employment and Training Veterans Outreach of HOPE Veterans Service Coordination Veterans Suicide Prevention Jail Ministry Veterans Restoration Quarters Transformation Village Costello House Donation Center 355,545 76,322 76,323	5 412,746	202.5	33,227	209,580
Supportive Services for Veteran Families Veterans Employment and Training Veterans Outreach of HOPE Veterans Service Coordination Veterans Suicide Prevention Jail Ministry Veterans Restoration Quarters Transformation Village Costello House Donation Center 355,545 76,322 76,323 76,3	5 412,746	285,607	266,319	2,060,292
Veterans Employment and Training76,323Veterans Outreach of HOPE98,463Veterans Service Coordination124,493Veterans Suicide Prevention50,684Jail Ministry6,593Veterans Restoration Quarters321,684Transformation Village186,413Costello House86,733Donation Center41,649		691,117	840,816	5,116,356
Veterans Outreach of HOPE98,467Veterans Service Coordination124,497Veterans Suicide Prevention50,684Jail Ministry6,597Veterans Restoration Quarters321,684Transformation Village186,419Costello House86,733Donation Center41,649		150,337	168,836	1,038,484
Veterans Service Coordination124,497Veterans Suicide Prevention50,684Jail Ministry6,597Veterans Restoration Quarters321,684Transformation Village186,419Costello House86,738Donation Center41,649	57	204,349	207,831	1,282,452
Veterans Suicide Prevention50,684Jail Ministry6,597Veterans Restoration Quarters321,684Transformation Village186,419Costello House86,738Donation Center41,649		396,729	300,561	1,830,337
Jail Ministry6,59Veterans Restoration Quarters321,684Transformation Village186,419Costello House86,738Donation Center41,649		104,080	130,549	804,142
Veterans Restoration Quarters321,684Transformation Village186,419Costello House86,738Donation Center41,649		13,197	13,871	85,751
Transformation Village Costello House Donation Center 186,419 86,738 41,649		639,639	570,077	3,501,896
Costello House 86,738 Donation Center 41,649		389,134	329,789	2,023,730
Donation Center 41,649		174,352	180,215	1,108,147
		93,743	80,090	493,304
		163,945	164,337	987,897
Leadership Ministry 15,464		32,597	28,838	192,507
Development and Communications 50,018		135,997	127,062	894,305
Total Expenses 1,753,484		3,651,662	3,583,670	22,542,600
Total Expenses	1,737,390	3,031,002	3,363,070	22,342,000
Profit (Loss) from Operations (189,784	4) (32,883)	(294,903)	(126,540)	302,400
Capital Campaign Income, Net	0 -	(672,923)	-	-
Non Cash Activity - Depreciation/Amortization (52,060		(104,121)	-	-
Net Income (Loss) (241,694			(126,540)	302,400
(277,62	., (52,605)	(1,071,517)	(120,510)	502,100
Key Assets and Liabilities: 2/29/24	2/28/23			
Cash -	641,352			
Cash Designated as Reserve* 894,610	1,000,000	* to meet short-	term cash needs	
Cash / CDs Restricted for Capital Campaign 1,056,792	2 257,271			
Receivables 1,800,735	5 1,387,146			
Accounts Payable 457,323	3 223,567			
Notes Payable 2,104,143	3 2,219,750			
ABCCM Doctors' M	fedical Clinic Fu	ınd		
February		YTD	YTD	Annual
Actual	Budget	Actual	Budget	Budget
Income 86,91	7 121,975	173,780	243,950	1,463,700
Expenses (113,19)			(240,622)	(1,463,700
(26,274		(49,025)	3,328	-
	2/28/23		,	
Key Assets: <u>2/29/24</u> Cash 383,113				

Asheville Buncombe Community Christian Ministry Treasurer's Summarized Financial Report December 31, 2023

December <u>Actual</u>	December Budget	YTD <u>Actual</u>	YTD Budget	Annual Budget
822,626	523,367	1,705,889	1,430,000	1,430,000
230,458	272,249	1,346,448	1,370,000	1,370,000
155,000	32,914	301,892	395,000	395,000
902,746	289,383	3,158,135	2,744,000	2,744,000
724,625		7,493,852	6,977,000	6,977,000
271,605	277,761	3,324,068	3,269,900	3,269,900
32,401	23,805	324,239	285,500	285,500
21,562	8,060	564,461	509,000	509,000
	2,500	10,378	30,000	30,000
2,381		94,100		90,000
3,164,286	2,000,455	18,323,462	17,100,400	17,100,400
155,919	67,017	915,327	582,695	582,695
26,117	25,116	281,462	263,754	263,754
22,027	18,201	196,624	200,309	200,309
35,438	25,777	272,921	276,853	276,853
376,035	287,924	3,407,046	3,416,851	3,416,851
72,894	91,980	1,075,856	1,088,299	1,088,299
94,445	74,819	1,097,407	884,259	884,259
126,636	78,733	1,301,330	935,751	935,751
59,535	58,559	632,767	731,669	731,669
9,159	6,816	86,520	80,601	80,601
318,124	259,886	3,407,299	3,035,262	3,035,262
209,144	180,875	2,135,660	2,237,491	2,237,491
96,160	78,655	958,920	937,149	937,149
46,578	29,804	412,308	354,763	354,763
417,318	78,496	1,282,239	940,943	940,943
25,470	17,638	235,779	219,411	219,411
90,247	77,380	797,906	774,340	774,340
2,181,246	1,457,676	18,497,371	16,960,400	16,960,400
983,040	542,779	(173,909)	140,000	140,000
56,200		1,116,269	-	_
(52,560)		(601,302)		
986,680	542,779	341,058	140,000	140,000
10/21/02	12/21/22			
		* to meet short-	term cash needs	
2,119,933	3,046,340			
CM Doctors' Med	lical Clinic Fu	nd		
December	December	YTD	YTD	Annual
				Budget
Application of the state of the				1,401,500
			(1,401,500)	(1,401,500
303,068	331	932		
12/31/23	12/31/22			
465,950	447,945			
	822,626 230,458 155,000 902,746 724,625 271,605 32,401 21,562 882 2,381 3,164,286 155,919 26,117 22,027 35,438 376,035 72,894 94,445 126,636 59,535 9,159 318,124 209,144 96,160 46,578 417,318 25,470 90,247 2,181,246 983,040 56,200 (52,560) 986,680 12/31/23 299,204 1,000,000 434,488 1,622,167 474,436 2,119,933 CM Doctors' Med December Actual 419,770 (114,702) 305,068 12/31/23	Actual Budget 822,626 523,367 230,458 272,249 155,000 32,914 902,746 289,383 724,625 569,583 271,605 277,761 32,401 23,805 21,562 8,060 882 2,500 2,381 833 3,164,286 2,000,455 155,919 67,017 26,117 25,116 22,027 18,201 35,438 25,777 376,035 287,924 72,894 91,980 94,445 74,819 126,636 78,733 59,535 58,559 9,159 6,816 318,124 259,886 209,144 180,875 96,160 78,655 46,578 29,804 417,318 78,496 25,470 17,638 90,247 77,380 2,181,246 1,457,676	National Pack Secondary Secondary	Section

Your Church Name:



ABCCM encourages member churches to organize their Church Representatives in the following roles:



Volunteer Representative: To encourage and support volunteering once a week or once a month in one or more program areas.



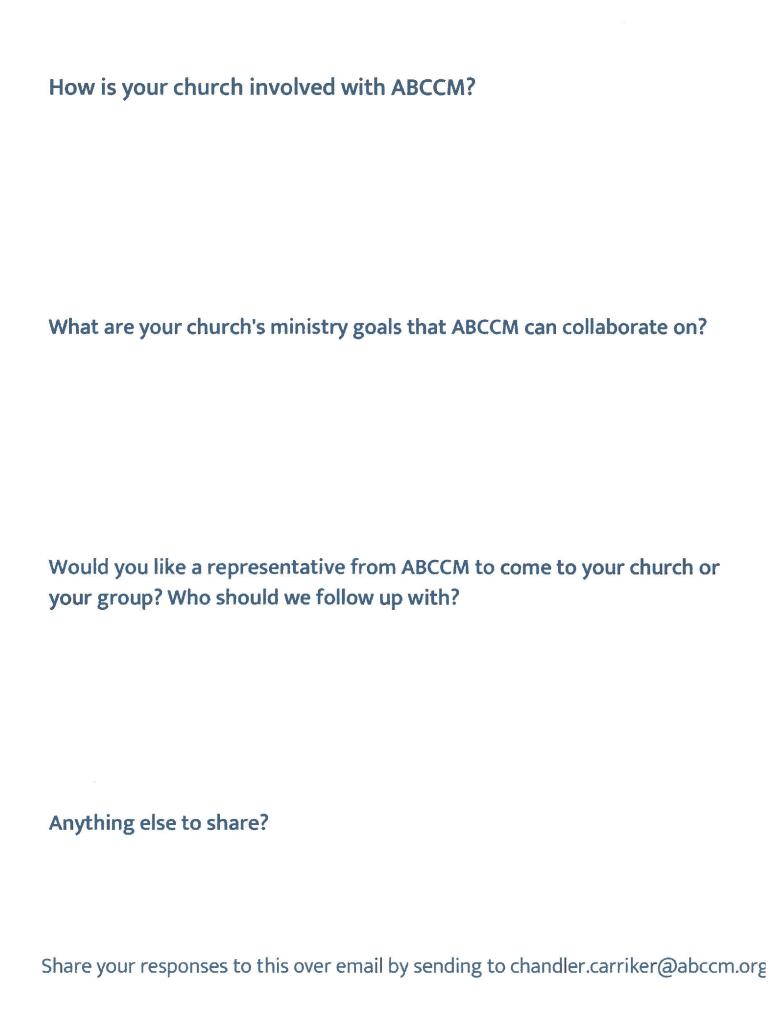
Finance Representative: To encourage support of ABCCM through your church's finance and budgeting process



Public Relations Representative: To make announcements in your church about the ministry and special events of ABCCM.

Who are your Church Representatives for ABCCM?

Share with us in the space below. This will help us better communicate and collaborate with your church.





Asheville
Buncombe
Community
Christian
Ministry

20 20th Street Asheville, NC 28806 (828) 259-5300 www.abccm.org



ABCCM Quick Facts for 2023

2023 Poverty Statistics

CFC #31651 SECC #1532

Federal Poverty Threshold (FPT); annual household income: Single = \$14,880 | Family of 3 = \$23,280 | Family of 4 = \$29,950 People living below the FPL by percent and person (2022 Census figures); Buncombe County Population: 273,589

Population living below 100% FPL: US = 38,326,212 (11.5%) NC = 1,518,827 (14.2%) Buncombe County = 30,368 (11.1%)*

Uninsured adults (below 100% FPL): US = 51,990,340 (15.6%) NC = 2,107,105 (19.7%) Buncombe County = 30,915 (11.3%)**

Population living below 200% FPL: US = 91,649,638 (27.5%) NC = 3,454,796 (32.3%) Buncombe County = 79,887(29.2%)*

Uninsured adults (below 200% FPL): US = 52,323,611 (15.7%) NC = 1,829,010 (17.1%) Buncombe County = 87,001(31.8%)**

Homeless (2023 PIT Count): US = 653,104 NC = 9,754 Buncombe County = 637

Unemployment: US = 3.7% NC = 3.5% Buncombe County = 2.6%

Incarcerated: Average 450/monthly census in Buncombe County Detention Center

Medical Ministry

2,983 Medical visits

18,431 Pharmacy scripts \$3,632,321 Medication Value

20 215 Delinet ----

28,315 Patient contacts

282 Volunteers

7,262 Volunteer hours

1,514 Patients (unduplicated)

Transformation Village

198 Women and children

- 32 Veterans (included in above)
- 47 Children (included in above)
- 59 Employed

82% Successful discharge rate

1.878 Volunteers

27,017 Volunteer hours

Veterans Restoration Quarters

405 Veterans

- 4 Civilians (transitional housing)
- 139 Employed / 146 other income

67% Sucessful discharge rate

77% Discharged with income

84 Resident Volunteers

20,760 Resident service hours

1.597 Volunteers

16,860 Volunteer hours

Recovery Living Ministry at Costello House

- 263 Men served
- 31 Employed / 5 other income

425 Volunteers

4,720 Volunteer Hours

Special Events

261 Volunteers

1,544 Hours

Jail Ministry

- 410 Avg # of detainees monthly
- 505 Chaplain visits monthly avg
- 100 Bibles distributed monthly avg

400 In Touch monthly avg

- 25 Spanish In Touch monthly avg
- 400 Daily Bread quarterly avg
- 35 Spanish Daily Bread quarterly avg

350 Christmas gifts

16 Approved Volunteers

Safe Havens (Code Purple)

136 Total Nights

- 4,162 Total Overnight Stays
 - 42 Avg Served Nightly (VRQ)
 - 13 Avg Served Nightly (TrV)
 - 90 Volunteers

Crisis Ministry

56,101 Total Requests

22,471 Served (unduplicated)

8,950 Households (unduplicated)

9,614 Hot meals (30+/day)

115,845 Food bags

1,575 Emergency assistance

148,351 Clothes/furniture/house wares

1,692 Christmas Angel children

672 Christmas Angel families

CEO 17.1

659 Volunteers

42,817 Volunteer hours

Food for Families Program

42,973 Orders fulfilled

304 Households

Housing for Families Program

200 Households supported

Community Navigation Program

48,502 Referrals to 95 agencies

6 Monthly Food Markets

Veteran Services of the Carolinas

HVRP &

Employment and Training Services

297 Veterans enrolled

157 Placed in jobs

\$17.29 Average wage rate

68.2% Placement rate

Supportive Services for Veteran Families

386 Veterans enrolled

294 Total housed

90% Successfully housed

251 Rapidly rehoused

NCServes Network

7.653 Households served

31,619 Crisis Calls

1.049 Needs per client

7,639 Unique needs

H.O.P.E / P.A.T.H.

1.295 First Time Contacts

48 Housed

59 Access to mental health services

Staff Sargeant Fox Suicide Prevention

91 Assessed

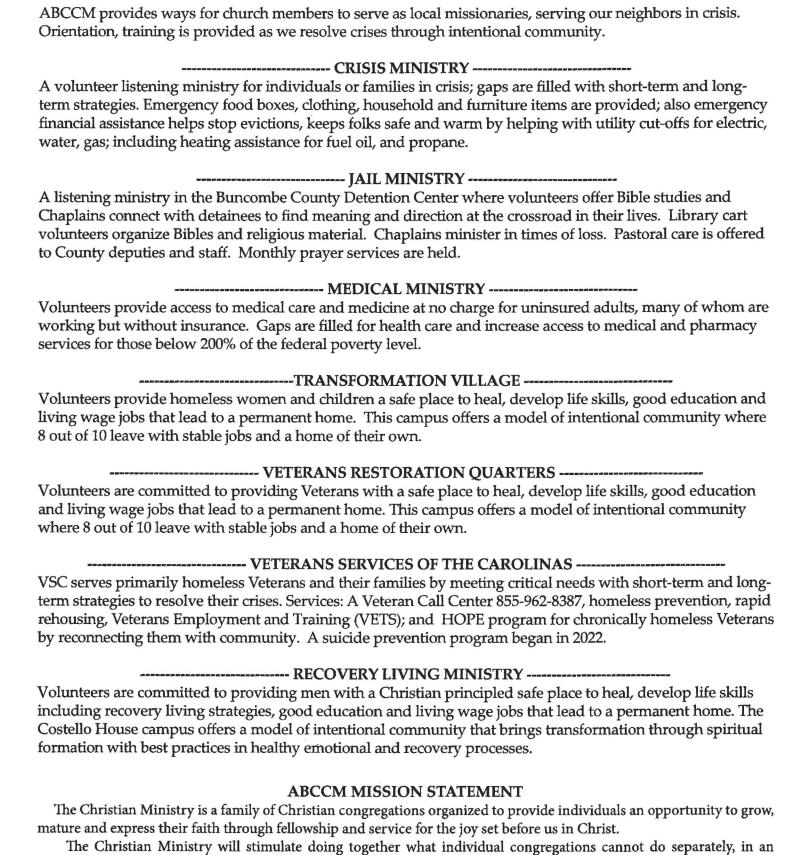
411 Volunteers

5,940 Volunteer Hours

ABCCM Stewardship

93.7¢/dollar goes to direct services 5,674 volunteers served 127,487 hours \$18.3M + \$18.7M in-kind resulted in \$37M community benefit

> *indicates data from 2020 **indicates data from 2021



We are committed to Christ to translate our faith into cooperative action which ministers to the spiritual, social, physical, economic and emotional needs of our neighbors in Buncombe County.

ecumenical spirit.

Through Christ, our pioneer and perfector, we persevere to restore and/or maintain the dignity of every person, bring reconciliation to hostilities, bring new skills, strategies, and hope to the thwarted/disadvantaged lives; share our common victories of life.

ABCCM	CRISIS	MINISTRY
Fe	bruary	2024

	ABCCM Main Crisis	ABCCM South Crisis	ABCCM North Crisis	ABCCM Hominy Crisis	ABCCM Total
Volunteers:				1	
Volunteers	54	62	29	55	200
Volunteer Hours	1200	996	336	1248	3780
Community Service Hours	0	52	0	10	62
Contacts:					
Household Requests for Services	2128	953	436	1600	5117
Unduplicated Household Contacts	582	227	84	315	1208
First Visits	119	40	12	46	217
Housing Navigation Clients	76	32	38	27	173
Financial Assistance Provided:					
Rent/Mortgage	26	12	1	8	47
HFH Rent/Mortgage	3	3	1	1	8
Utilities:	7				
Metered & Non-metered	16	9	3	18	46
HFH Metered & Non-metered	16	5	2	3	26
Community Resource Counseling:	2010	692	292	1358	4352
Food Assistance Provided:	1				
# Households	372	176	71	610	1229
# Household Members	659	427	111	1490	2687
# Pantry and Free Table Bags	3271	1393	905	4928	10497
# TEFAP Food Bags	0	160	415	603	1178
# FFH Food Bags	3456	761	1497	1122	6836
# HV Market Food Bags	0	0	0	700	700
Total Food Bags	6727	2314	2817	7353	19211
Individuals Served Lunch	1076	0	0	0	1076
In-kind Resources					
Clothing	3478	2272	729	4514	10993
Household Items	602	448	291	468	1809
Furniture/Appliance	77	13	9	9	108
Church Food Donations:	Churches 24	TEFAP & Food Do	nations:	34920lbs.	
	Food Bags 1187				

Jail Ministry February 2024

Facility				
Capacity	604			
Housing Units	12			
Floors	12			

Population				
Jail Population	417			
Males	349			
Females	68			
Juveniles	0			

Volunteer				
Approved Bible Study Leaders	29			
Volunteer Hours	100 for month due to Lock downs			
Weekly Bible Studies (Volunteers & Chaplains)	32 due to Lock downs			

Inmates Attending weekly Bible Studies	256 weekly due to LD
Inmate requests received – for the month	336
Bibles requested- for the month	100
Chaplain visits including simple stops for prayer - for the month	487
Chaplains provides reader glasses for the month	50
In Touch Magazine distributed	400+ 25 Spanish (monthly)
Our Daily Bread Magazine distributed	400 + 25 Spanish (over 3 months)
Inside Journal/ Prison Fellowship	400 + 25 Spanish (over 3 months)

- Chaplain James attended a baptism of a released detainee @ Fellowship Asheville
- February First Saturday Pray held @ First Baptist Church
- Chaplain James provides Faith-Based Rehab options for detainees upon their requests.
- 150 hygiene kits from Elevation/ Hominy Crisis. picked up for future Released/ Reentry Bags
- Hominy Crisis Ministries provided a supply of clothes and shoes for the jail.
- Chaplain James ABCCM representative at the Craggy Correctional agency fair

ABCCM Medical Ministry 2024 Report

	Jan	Feb	Mar	Apr	May	Jun	Jul	Aug	Sep	Oct	Nov	Dec	YTD
MEDICAL CONTACTS													0
Daily Clinic	267	269											536
New Patients	54	54											108
Specialty	21	37	0										58
Average Daily Volume	16	16	0	0	0	0	0	0	0	0	0	0	32
Medical Referrals	296	282	0	0	0	0	0	0	0	0	0	0	578
Diagnostic Referrals	22	15	0	0	0	0	0	0	0	0	0	0	37
Medical Equip/Supply	89	68											157
Number of Volunteers	87	94	0	0	0	0	0	0	0	0	0	0	181
Total Volunteer Hours	574	662	0	0	0	0	0	0	0	0	0	0	1,236
PHARMACY CONTACTS													
MAP Enrollment - 155 Livingston	80	81											81
MAP Enrollment - 356 Biltmore	41	40											41
MAP Medication Received	\$81,971	\$58,269	\$0	\$0	\$0	\$0	\$0	\$0	\$0	\$0	\$0	\$0	\$140,240
DOH Received	\$15,144	\$36,636	\$0	\$0	\$0	\$0	\$0	\$0	\$0	\$0	\$0	\$0	\$51,779
Sample Medication Distributed	\$0	\$0	\$0	\$0	\$0	\$0	\$0	\$0	\$0	\$0	\$0	\$0	\$0
Sample Medication Rcvd - Community	\$20,811	\$34,486	\$0	\$0	\$0	\$0	\$0	\$0	\$0	\$0	\$0	\$0	\$55,297
Med. Rcvd - Blue Ridge/ Polaris	\$3,362	\$104,080	\$0	\$0	\$0	\$0	\$0	\$0	\$0	\$0	\$0	\$0	\$107,442
Formulary Medications	\$ 1,288	\$ 758	\$ -	\$ -	\$ -	\$ -	\$ -	\$ -	\$ -	\$ -	\$ -	\$ -	\$2,046
Total Clinic Only Prescriptions	1,264	1,089	-	-	-	-	_		no no	-		-	2,353
Total Prescriptions Filled	1,559	1,293	0	0	0	0	0	0	0	0	0	0	2,852
Total Value of Prescriptions	\$282,193	\$235,270	\$0	\$0	\$0	\$0	\$0	\$0	\$0	\$0	\$0	\$0	\$517,464

ABCCM Transformation Village Report

February 2024

Our mission is to provide stability for homeless women and children, including Veterans and Civilians. We provide personal skill building for women and children; provide education and Training that equips adults for employment and sustainable housing; provide reintegration skills And opportunities that lead to greater self-determination. ABCCM does this through incentive Based phases of Lookout Point Pathway for Stabilization/Intake; Looking Glass Pathway for life-Skills; Pinnacle Pathway for education and employment, and Summit Pathway for reintegration And permanent housing in a volunteer/church led intentional missional community. Residents.

Single Women:	39	Veterans	7
Moms	16	Total Chronic Homeless	45
Children	26	Code Purple nights	22
Total Housed for the	Month: 81	Code Purple Stays	378
Avg Total Daily Prog	ram Occupancy: 73	Avg Daily ES Occupancy	17
Counties Served: 54 I	Buncombe /3 out of sta	ate	
Primary Reason for	Homelessness		
Substance Abuse	21	Disability	
Underemployment	1	Release from Prison	6
Domestic Violence	6	Dual Diagnosis	5
Mentally Ill	2	Eviction	7
Unemployment	5	Transient	2
Alcoholism	2	Natural Disaster	0

Life Skills Training

25 Women (43.86%) participated in 3 different life skills classes such as, Life Skills 101, Understanding Health and Healthcare, Seeking Safety, Sobriety Support, Intensive substance Abuse, Recovery, Bible Studies, Financial Success, NA/AA, Renting, Conflict Resolution, Codependency, Grief Support, Sewing, Quilting, Coping skills,

Employment Training: 1

Women participated in and/or completed a combination of employment trainings including the following: Culinary, Retail, Nonprofit and Computer skills

Enrolled in College Program: 11

Secured Employment: 3 (Total residents employed: 16)

We encourage women to obtain full-time employment so they can build a savings account and save 60% to 75% of their monthly income after expenses and debts are paid.

Housing Placements:	Women	Child
Public Housing/Rental (obtained)	6	2
Private and Subsidized Housing (obtained)	3	2
None		
HUD-VASH (approved)		

Volunteer Service:Resident Service Hours:Total Volunteers for the month:400 Volunteers

Total Volunteers for the month:

Total Volunteer Hours:

Total No. Cook Teams

400 Volunteers

2,609 Volunteer Hours

56 Cook Teams

New Volunteers: 61

25 Tours in February 9 Exits / 9 Intakes

ABCCM Veterans Restoration Quarters February 2024 Board Report

Our mission is to provide stability to homeless men, mostly veterans but also civilians; provide personal skill building for men; provide education and training that equip men for employment and sustainable housing; provide reintegration skills and opportunities that lead to greater self-determination. ABCCM does this through incentive based phases of Stabilization/Intake; Foundation phase, Cornerstone phase, and Pillar phase in a volunteer/church led environment.

Transitional Housing Residents	192	Totals Housed for February:	192
Veterans:	190	Participants	173
Civilians:	2	Left Facility	19
Average Age:	59		
Total Served / Average Daily Serve Total Nightly Stays for the Month	<u>d</u> 5,097		
Average Daily Occupancy (ADO)	176		
Emergency Shelter Stays		Meals	
Veterans and Civilians	1,018	Meals: 3 times a day	8,555
- Emergency overnight stay	0	AB Tech Culinary graduates	0
- Code Purple	1,018		
Average Nightly Stays	46		

Permanent Supportive Housing Residents

Veterans 47

Life Skills Training

74 residents participated in <u>17 In-House Classes</u> during the month; <u>57 meetings</u> such as: Financial Management, Conflict Resolution, Bible Study, Renting 101, Life Skills 101, Health/Wellness Classes; as well as NA and AA Meetings which are currently held at the VRQ.

86% participated in Work Readiness Training such as: Compensated Work Therapy (CWT); Job Link/One Stop Career Center; Goodwill Industries; Employment Security Commission. Professional certified training through A-B Tech and Goodwill Industries. Additional training such as: C.N.A., Peer Support Specialist, Culinary, Hospitality, Computer Networking, etc. On-the-Job training such as: ABCCM Donation Center (warehouse training), VRQ front desk, landscaping, building maintenance, housekeeping, etc.

Enrolled in Education Program	3		
Employed	45%	Unemployed	14%
Disability Income:	42%	Residents with income:	85%

We encourage the men to obtain full-time employment so they can build a savings account and save at least 60% of their monthly income. Veterans with over \$1000/month income: 82 or 58%.

Total Discharges from Transitional Housing:	13
Successful Discharge rate	46%
Discharges to hospital, other facilities (Null)	6
Permanent housing placements	6
Income in Place entering housing	4
Chronic homeless to permanent housing	6

Of the 139 veterans in GPD in February 27%, or 37 veterans, were in actual combat (70 Army, 30 Navy, 12 Air Force, 26 Marines, 1 Coast Guard = Total 139)

Status of Actively Participating Veterans 18 Months After Successfully Leaving the Program: 121 Men Discharged over the past 18 months, 112 or 93% successfully contacted. Of those 121 men:

- stably housed- 100% are still housed
- employed –96% are still employed that were employed at discharge. 8% of unemployed successfully housed discharges became employed after discharge
- disability -100% still receive disability that had disability at discharge. 0% of total successfully housed discharges not receiving disability became approved after discharge
- sober/drug free -92% are still substance free that were substance free at discharge.

NOTE: 121 men are actively participating in our 18 month follow-up. 17 have asked not to be called.

Volunteer Service	Churches/civic	Residents
Total VRQ Volunteers:	206 (unduplicated)	9
Total VRQ Volunteers hours:	1,381	680
Total VRQ Cook Teams:	51 (unduplicated)	

Veterans Services of the Carolinas January 1-31, 2024

Training and Employment Services

The Veterans Employment and Training Services (VETS) program serves Veterans who need assistance in order to enter, re-enter, remain, or advance in the workforce. Through short-term training programs, focusing on industry recognized certifications and licenses, VETS is committed to ensuring Veterans receive the training and support needed to be valuable employees in their community. The Homeless Veterans Reintegration Program (HVRP) is our primary program providing training and employment support to homeless Veterans in western North Carolina. Our grant year began July 1st and has an annual goal of serving 451 Veterans.

	<u>Month</u>	Grant Year			
Total Enrolled	23	172			
Total Placed in Jobs	4	68			
Average Wage at Placement	\$16.05	\$17.15			

^{*} DOL has put out new guidance stating that grantees are no longer able to count carry-over clients from prior grant year. Totals have been adjusted to reflect this change.

Housing Services

The Supportive Services for Veteran Families (SSVF) program provides homelessness prevention and rapid re-housing services to support Veteran families in maintaining or obtaining safe, permanent housing. Team members reach out to Veteran families throughout the 28 counties of western North Carolina to provide the support and skills necessary to aid Veteran households in obtaining or maintaining sustainable housing. The current SSVF Grant began on July 1, 2022.

	Month	Grant Year
Total Households Enrolled:	25	484
Total Rapid Rehousing Households:	9	277
Total Prevention Households:	16	190
Total Housing Placements (Rapid Rehousing):	16	190
Average Length of Time Homeless (in days):	days (<90 days national go	oal)
Housing Placement Rate at Exit:	Housed/ Exited =% (% n	ational average)

Total Financial Assistance Provided YTD

GYTD S

Veterans Services of the Carolinas January 1-31, 2024

NCServes

ABCCM is the Coordination Center for NCServes-Western and Coastal, the state's first coordinated network of public, private, and nonprofit organizations working together to serve Veterans, service members, and their families. Using a technology platform and its partner network, NCServes-Western and Coastal shepherd's participants through the complex system of resources and services to the right place, utilizing their intake, the NCServes team is able to better allocate ABCCM and VSC resources to support our veterans. The western team continues to integrate our SSVF programs and coordinate closely with their respective VA medical centers. In an effort to standardize reporting across networks, going forward NCServes will be reporting data as one entity as opposed to two separate networks. In January, ABCCM became the sole contractor for NCServes and has entered into a subcontract for the Charlotte region with Veterans Bridge Home. ABCCM will be responsible for compliance and metrics reporting and statewide strategy.

NCServes

Month

Total Individuals Served: 838

Service Episodes:1352 Needs per Veteran: 1.61

Total Calls: 2413

Top Three Needs - NCServes Total Network: Housing and Shelter, Employment, Benefits

Success Story

In February Veterans Services of The Carolinas (VSC), and many community partners collaborated with the multiple Continuum of Cares (CoC's), in Charlotte, Asheville, Raleigh, Fayetteville, Wilmington, Lumberton, Jacksonville, New Bern, Morehead City, and many of the surrounding counties as team leads and volunteers, in HUD's annual Point in Time (PIT) Count of the Unsheltered. The annual PIT count provides vital data on the number of people experiencing unsheltered and sheltered homelessness. This data helps drive funding for important programs aimed at reducing barriers to housing. While participating our Peer Support Specialist strived to connect as many Veterans as possible to services to help get them the resources they need. They provided each individual they encountered with a hygiene bag. When needed homeless individuals were provided with sleeping bags and cold weather gear to keep them warm through the colder weather.



RLM @ Costello House February 2024 Board Report

Recovery Living Ministry at Costello House is a generous gift from the Costello Family Foundation to bring hope and good news through a Christian principled clinical treatment program. Our mission is to provide stability to homeless civilian men that are actively seeking/participating in treatment for mental health and substance use disorders through celebrate recovery and belong to an intentional missional community. We offer inter-personal skills; life skills; education and work readiness that equip men for employment; provide reintegration skills and a faith community that lead to greater self-determination and permanent housing.

Transitional Housing Residents Total Residents	21	Totals Housed for October Participants 18 Intakes 1 Discharges: 3	
		 Self 2 Treatment/Hospital 0 Permanent Housing 1 Infraction 	
Costello House Meals: 3 times a day	1797		
Total Served / Average Daily Served Total Nightly Stays for the Month	599		
Average Daily Occupancy (ADO)	21		
Safe Haven Stays			
Emergency Shelter	0	Average Nightly Stays	0

<u>Life Skills Training</u> 427 residents participated in 49 In-House Classes during the month; 52 weekly meetings such as: (1) DBT (5) Early Recovery, (5) Relapse Prevention, (4) Grace over Dependency (8) Bible Study, (7) Life Skills 101, (4) Spirituality in Recovery, (0) Financial Literacy 101, as well (4) Celebrate Recovery Meetings (5) & AA (3) & NA (3) meetings is currently being held at the C.H. (4)Outside (4) Chaperoned) NA meetings, (1) WNCAP Meeting, (1) Duke Divinity Spiritual Film (Contact)

Enrolled in Education Program	2	Certifications received	0
Employed	52%	Unemployed	48%
Disability Income:	5%	Residents with income:	57%

Total Discharges from Transitional Housing:
Successful Discharge rate

Discharges to hospital, other facilities (Null)

Permanent housing placements

Critical Time Intervention (CTI)

Volunteer Service	Churches/civic	Residents
Total Costello House Volunteers:	66 (unduplicated)	21
Total Costello House Volunteers hours:	365	1240

ABCCM Marketing Report		70		****									
Jeff Goss, Marketing Directo	or										mai —		
Website Visitors	January	February	March	April	May	June	July	August	September	October	November	December	Jan - Dec Totals
Total visitors	12,253	6,689											18,942
NEW visitors	11,690	6,337											18,027
Total page views	23,942	15,533											39,475
Engaged Session (a session that lasts longer than 10s, has a conversion event, or has at least 2pageviews)	15,175	9,106											24,283
Paid Social Campaigns	January	February	March	April	May	June	July	August	September	October	November	December	
Impressions served	Technical error	131,758		. 4	,				7-7-3-11-1				
Clicks (to the website)	in WLOS system, none	3,565						-					
CTR % (click thru to website)	ran. Credit given for later	3,303	-					-	-			1	
Nat Avg5% - updating	use.	2.71%											
Ad engagement	-	19,449											7,9,4
	İ												
TV-CTV (Connected TV- Internet / YouTube, Hulu, etc.)	January S&W	February S&W	March	April	May	June	July	August	September	October	November	December	
™	11 spots, 1/8-1/21	22 spots (includes 9 @ no charge) 2/5-2/23											
CTV Impressions served	23,268	23,271						1					
CTV View completion rate %	98.93%	98.77%											-
Eblast Campaigns	January	February	March	April	May	June	July	August	September	October	November	December	
Campaign Name	S&W	S&W							· 1				
Deployment Date(s)	1/18/24	2/14/24										1	
Total emails deployed	50,000	50,000											
Views (opened email)	8,610	8,071											
CTR % (click thru to site) Nat Avg. % - changes monthly see note	12.83%	16.14%									(14)		
Programmatic Display Ads (9 sizes)	January	February	March	April	May	June	July	August	September	October	November	December	
Total impressions served	none	none										1	
Clicks		2.5		7		***		***************************************					
CTR % (click thru to website) Nat Avg. % - updating				-						Lagra var			